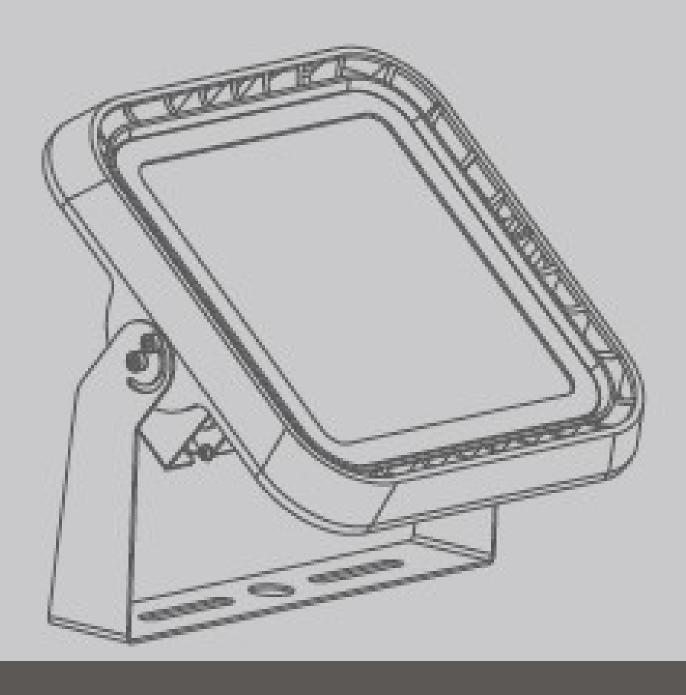
SPECIFICATIONS SHEET







Feature & Advantage





FEATURE

- ▶ Adjustable projecting angle, easy to dismantle and maintain.
- ▶ The high performance on thermal management of highbay light is attributable to the omnidirectional nature of tree-like fins. Thanks to that, air streams are able to enter and exit from all directions.
- ▶ Each single cooling fin is processed with a fillet that could eliminates any sharp or burr edges causing injury when handled during installation
- ► More widely usage fields.
- ▶ VDE/UL listed 3*1.0mm² rubber cable with cold-pressed terminal.
- ▶ .ies/.ldt files are available.

USES

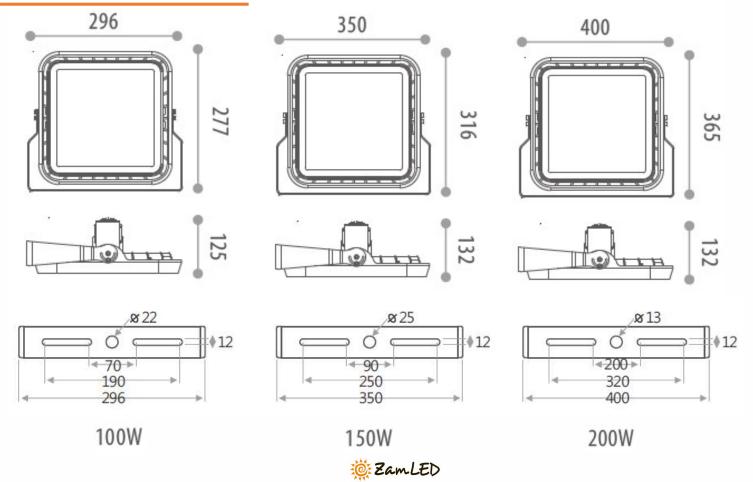
- ▶ 250W, 400W metal halide to LED Flood Light
- ▶ High ceiling places, warehouse, factory, shops and so on.



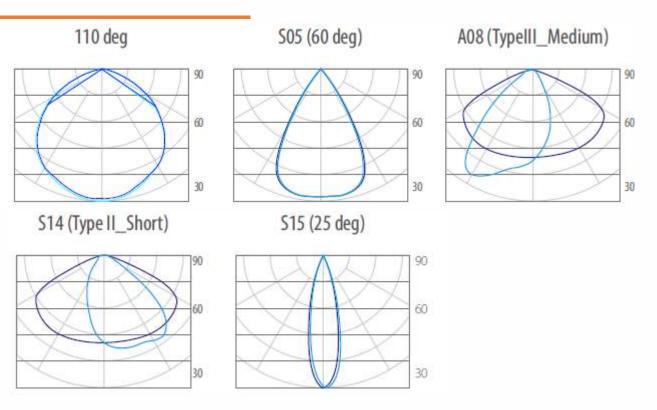
Product Specification

Title	L type 100W L type 150W		L type 200W			
Size(mm)	296x277x125mm	96x277x125mm 350x316x132mm				
Weight(g)	3.7Kg	3.7Kg 4.7Kg				
Rated Input Voltage(V)	100~277 Vac					
Power Consumption(W)	100W	150W	200W			
Color Rendering Index(CRI)	> 70Ra					
LED Light Efficiency(lm/W)	130lm/W					
Total Liminous Flux(lm)	13,000lm	19,500lm	26,000lm			
Color Temperature(K)	5,700K					
Beam Angle	110°					
Life Time	50,000hr					
Available Temperature(°C)	-30°C~45°C					
IK Grade	IK08					
IP Grade	IP66					

Product Drawing

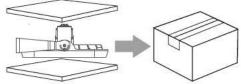


배광 특성 Distribution Curve



프장사양 Packing Specifications

PACKAGE Inner package Carton package



Part No.	Packing	Inner box size (mm)	Inner box G.W.	Outer carton size (mm)	Outer carton G.W.
50w flood light	1 pcs perinner box, 8 inner box per outer carton	280*270*90	2.2 kg	560*295*390	18.4 kg
80w / 100w flood light	1 pcs per inner box, 4 inner box per outer carton	360*330*185	3.67 kg	690*375*405	15.8 kg
120w / 150 flood light	1 pcs per inner box, 4 inner box per outer carton	410*370*195	4.73 kg	770*425*425	20.2 kg
200w/230wflood light	1 pcs per inner box, 2 inner box per outer carton	455*420*195	6.8 kg	470*435*420	15.1 kg

PRECAUTIONS

- ▶ Do not install with wet hands.
- ▶ Do not wash with water or modify.
- ▶ Do not use over 70°C or 80%RH environment.
- ▶ Do not see directly. It will harm your eyes.
- ▶ Please do not touch right after turned off or while you are using.
- ▶ If you use the lamp close to electrical devices which adopt IR remote control, there is possibility to malfunction
- ▶ This product is used for indoor & outdoor

SAFETY CAUTION

- ▶ Do not wrap with paper or clothe or approaching to flammables
- ▶ Do not use in dimmable electrical device, emergency fixture, exit sign, mercury fixture, metal halide lamp, HID lamp.
- ▶ Please turn off when you clean or separate
- ▶ Do not install with wet hands
- ▶ Do not use in lower wattage
- ▶ Do not crash or holding hard
- ▶ Please do not touch right after turned off or while you are using.
- ▶ Please clearly put together with socket
- ▶ Do not use in water drop condition or high humidity condition

